


# Sanyo VPC-TH1R Safety Manual

Sanyo digital camera safety manual

Bookmarks

•

Quick Links
Download this manual See also: Service Manual



Enlarged version

# SAFETY MANUAL



# **USING YOUR DIGITAL CAMERA**

# SAFELY AND CORRECTLY

i Before using your camera, please read and understand these safety instructions as well as the instruction manual for your camera.

i Keep all manuals in a sate place for later reference A NUAL i These safety instructions cover both the camera and its accessor

Depending on which product was purchased, the camera specifications and accessories may differ.

### CAUTIONS CONFIGURED IG TAL CAMERA WARNING k If a device make SAFE Dix, AND a GORRECTLY

if smoke comes out from it, immediately turn off the power and proceed as follows

## CAUTIONS CON

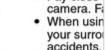
#### Do not use v



### Do not cap monitor wh accident. Be careful

 Be careful automobile the brake j

# Be aware of Pay close



 Do not use where its u accident.

Do not get the

This came

i If a device is used under these conditions, it may cause a

fire or electric shock.

1 Turn off the device.

2 When use the docking station or AC adaptor/charger, unplug the power cord from the power outlet.

3 Remove the battery.

i After completing these actions, wait to make sure no more smoke comes from the device. Then take it to the dealer for service. Do not try to repair or open the device yourself.

k Do not use during a storm

i To avoid the risk of be devices during a thund

open field, you have ar

YMANUAL SAF

₹<u>4</u>₩

lightning. Quickly seek refuge in a place that will protect you from lightning.

### k Keep the devision of the could be available to the following the second of the secon h They may wrap tSAFELY AND CORRECTLY suffocate.

h They may swallow the battery or other small parts. In

such a case, consult a physician immediately.

h They may damage their eyesight if the flash goes off too close to their eyes.

h They may get hurt by the camera or other devices.

k Do not disassemble or modify

i It is dangerous to touch the inside of the devices. Doing so may cause a fire or electric shock.

i The camera, especially, incorporates high-voltage circuits.

i Any internal check, setting, or repair should be performed by the dealer.

i Do not use the AC adaptor as a direct current generator.

# CAUTIONS CONCERNING THE CAMERA

k Do riostrate works as well as the instruction manual for your camera. i Do no Keepuall manyals in a safe place for later reference. monitoThese safety instructions cover both the camera and its accessories. accide Depending on which product was purchased, the camera specifications

i Be careful where you put down the camera inside an

automobile. During sudden stops or turns it may fall behind the brake pedal and prevent braking.

k Be aware of your surroundings when using the camera

i Pay close attention to your surroundings when using the

camera. Failure to do so may lead to an accident or injury.

i When using the camera while walking, be very careful of your surroundings and especially the traffic to avoid accidents.

### i Do not use the camera inside an airplane or elsewhere whe CAUTIONS CONCERNING BOTH CAMERA AND ACCESSORIES accident.

k Do not get the camera wet

i This camera is not water-resistant. Do not allow it in de

#### wet, as doing so may Bulfaadevice makes acstrange noise, emits a strange odor, or i Do not use the cameria amore comes out from it, immediately turn off the power i If the camera gets wetnin precised as follows and remove

the battery pack. Then take to devise is used under these conditions, it may cause a 

injury. After completing these actions, wait to make sure no more i If the camera has fallen and into ker contest from two device. Then take it to the dealer for remove the battery pack, and take it to the detaily for repair or open the device yourself.

Using the camera after its body has been damaged may cause a fire or electric shock to avoid the risk of being struck by lightning, do not use the k Do not or the camera into the sun i Do not use the sun denotes the sun of the start of the igh the camera at the sun or any other increased chance of being struck by



strong source of light. Doing so may seriously injure your eyes.

k Do not use the flash close to a person's face i To prevent possible eye injury, do not use the flash near a person's face. If the flash is used close to a person's opened eyes, there is a risk that it may damage that

SANYO

person's eyesight. Especially with young children or babies,

use the flash from a distance of at least 1 meter away. k Do not use where there is risk of explosion

i Do not use the camera in a location where there is

explosive gas, or any o Doing so may cause a k Cautions when ca

SAFETY MANUAL

i Do not walk around with the camera suspended from your neck or dangling from your wrist. It may hit other objects

#### and get damages Worrgalwoolog BwDhGrtal CAMERA secure it with USANGexand UPR eDIGITAL CAMERA swinging around. i Be careful not to drSAFarELY suffective Strong ORRECTLY shocks.

i Make sure direct sunlight does not hit the camera lens, as that may damage the internal parts. When not using the camera, be sure to always turn it off and confirm that the lens is covered.

k If the camera is not going to be used for a long period of **time** 

i For safety's sake, remove the battery pack from the camera. This will prevent any possible excess heat or leakage of battery fluid that may result in injuries or damage to nearby objects.

k Cautions during use and storage

i This camera is a precision instrument. It should not be used

or storBefore using your camera piges read and understand these safety or humins, weiges and the instructions manual for your camera. Operations of the safety instructions cover both the camera and its accessories.

i Temperature safety instructions cover both the camera and its accessories. 0 to 35 Cepending on which product was purchased, the camera specifications -20 to 60 C (-4 to 140°F) (storage) (storage)

i Humidity

30 to 90% (operation, no condensation)

10 to 90% (storage, no condensation)

k Do not hold the hot part for a long time

i The camera may become warm during use.

A low temperature burn may result if you hold the hot part

for a long time.

k Do not cover or wrap the camera in a cloth or blanket


### i It may generate heat and cause the casing to warp or cause a fireAUTIONS CONCERNING BOTH CAMERA AND ACCESSORIES

### 1 WARNING

WARNING



If a device makes a strange noise, emits a strange odor, or



Next Page

2 3

### Related Manuals for Sanyo VPC-TH1R

Camcorder Sanyo VPC-TH1 Service Manual Sanyo dual camera service manual (63 pages) Camcorder Sanyo VPC-HD2000ABK Instruction Manual Full 1080p hd video and 8mp digital photos (227 pages) Camcorder Sanyo Xacti VPC-FH1 Instruction Manual Hd dual camera (211 pages) Camcorder Sanyo Xacti VPC-TH1 Instruction Manual Sanyo dual digital camera instruction manual (202 pages) Camcorder Sanyo Xacti VPC-HD2000 Instruction Manual (127 pages) Digital Camera SANYO 14 mega pixels (79 pages) Camcorder Sanyo VPC-HD2000BK Service Manual Dual camera (62 pages) Software Sanyo VPC HD2 - Xacti Camcorder - 720p Instruction Manual For digital movie camera (33 pages) LCD TV SANYO LCD TV Owner's Manual (31 pages) Freezer Sanyo MDF-U333 Instruction Manual Biomedical freezer (30 pages) Camcorder Sanyo Xacti VPC-HD2000 Quick Manual Sanyo dual camera quick quide (28 pages) Camcorder Sanyo Xacti VPC-HD2000 Specifications Sanyo xacti vpc-hd2000: specifications (8 pages) Projection TV Sanyo 710-00792-1 Installation Manual Rear projection display (8 pages) Camcorder Sanyo VPC-TH1BL Quick Manual Dual camera (2 pages) Camcorder Sanyo Xacti VPC-FH1 Quick Manual Sanyo xacti vpc-fh1: quick start (2 pages) Camcorder Sanyo Xacti VPC-HD2000 Series Specifications Sanyo xacti vpc-hd2000: specifications (2 pages)

## Summary of Contents for Sanyo VPC-TH1R

### Page 1: Safety Manual

SAFETY MANUAL USING YOUR DIGITAL CAMERA SAFELY AND CORRECTLY i Before using your camera, please read and understand these safety instructions as well as the instruction manual for your camera. i Keep all manuals in a safe place for later reference.

<u>Page 2</u> CAUTIONS CONCERNING THE DOCKING STATION AND AC ADAPTOR/CHARGER DANGER k Do not recharge a battery pack other than the specified battery pack i Recharging a dry-cell battery or other type of rechargeable battery may cause excess heat, combustion, or leakage, and cause a fire, injuries, burns, or damage to nearby objects.

**Page 3** SAFETY PRECAUTIONS k Use only batteries manufactured by SANYO i Do not use batteries other than the specified model numbers from SANYO. Especially for safety purposes, do not use imitation products. If dry-cell batteries or other rechargeable batteries are used, the batteries may generate heat, rupture, or leak and result in fire, injury, burns or damage to surroundings.

### Page 4: For Correct Use Of Your Camera

Before capturing important images, make sure that the camera is operating properly and in condition to capture the images properly. i Sanyo Electric shall not be held responsible for any losses that result from images that could not be recorded, are erased, destroyed, or damaged in any way due to a problem with the camera, any of its accessories, or its software.

# This manual is also suitable for:

Vpc hd2 - xacti camcorder - 720pHd2000 - lcd projector - 7000 ansi lumensVpc-fh1bk - xacti camcorder - 1080pVpchd2000 - xacti camcorder - 1080pVpc-th1blVpc th1 - xacti camcorder - 720p ... Show all