

Checking Communication Status; Checking Reserved Transmissions -Toshiba e-STUDIO A Series Operator's Manual


Ip fax function

Table of Contents









4.Using the IP Fax Function
Checking communication status / Checking reserved transmissions You can check reserved IP Fax transmissions. Press [Job Status].
Checking communication status / Checking reserved transm
Press [Fax]. Reserved transmission jobs are listed up to 100 transmissions in the chronological order from top to bottom. To print the list of the reserved transmissions jobs, press (Reservation List).
- IP: Sending IP Fax Delayed: Reserved wit - Wait: Communication - Invalid: Under standby - Invalid: Under standby

Delete any unnecessary reserved transmissions in the standby queue. For details about each operation, refer to the Fax Guide. 46 Using the IR Fax Function from the Touch Papel.							
46 Using the IP Fax Function from the Touch Panel							
Table of Contents							
Previous Page							
Next Page							

...

Quick Links:		
Table of Contents		
General Settings		
Chapter 5 Troubleshooting		
Index		

Related Manuals for Toshiba e-STUDIO A Series

All in One Printer Toshiba e-STUDIO2010AC Imaging Manual

(340 pages)

Printer Toshiba E-STUDIO2010AC Operator's Manual

Multifunctional digital color systems (32 pages)

Printer Toshiba e-STUDIO2010AC Management Manual

Multifunctional digital color systems / multifunctional digital systems (32 pages)

<u>Diagnostic Equipment Toshiba e-STUDIO2010AC User Manual</u>

Sys board diagnosis tool (20 pages)

All in One Printer Toshiba e-STUDIO163 Service Handbook

(235 pages)

All in One Printer Toshiba e-STUDIO3510c Operator's Manual

Basic functions with ga-1210 (394 pages)

All in One Printer Toshiba e-Studio2500c Operator's Manual

Toshiba multifunctional digital color system operator's manual for basic function (414 pages)

All in One Printer Toshiba e-STUDIO181 Service Handbook

Multifunctional digital systems (226 pages)

All in One Printer Toshiba e-STUDIO350 Service Handbook

Multifunctional digital systems (764 pages)

All in One Printer Toshiba E-STUDIO 555 Troubleshooting Manual

Multifunctional digital systems (104 pages)

All in One Printer Toshiba e-STUDIO2006 Service Manual

Multifunctional digital systems (730 pages)

All in One Printer Toshiba e-Studio287cs User Manual

Multifunctional digital color systems (84 pages)

All in One Printer Toshiba e-STUDIO2330C Service Manual

(1246 pages)

All in One Printer Toshiba e-studio4520C Management Manual

Multifunctional digital systems (206 pages)

All in One Printer Toshiba e-studio2000ac Copying Manual

Multifunctional digital color systems / multifunctional digital systems (132 pages)

All in One Printer Toshiba e-studio 456 series User Manual

Toshiba all in one printer (8 pages)

Related Content for Toshiba e-STUDIO A Series

GD-1250 Checking Communication Status (Log)

Toshiba GD-1250

e-Studio2000AC Checking The Client Status

Toshiba e-Studio2000AC

e-Studio2000AC Checking The Client Status

Toshiba e-Studio2000AC

e-studio905 Checking The Machine Status

Toshiba e-studio905

e-studio 2802af Checking Transmission Status (Log)

Toshiba e-studio 2802af

e-Studio 352 Checking Device Status

Toshiba e-Studio 352

e-Studio 901 Checking Machine Status And Settings

Toshiba e-Studio 901

e-Studio332s Checking The Machine's Status From The Key

Toshiba e-Studio332s

This manual is also suitable for:

E-studio ac seriesE-studio2515acE-studio3015acE-studio3515acE-studio4515acE-studio2010ac ... Show all

Save PDF