Safety Precautions - Toshiba SD-V383SC Owner's Manual

Dvd video player & video cassette recorder

ć

Table of Contents


•

Troubleshooting

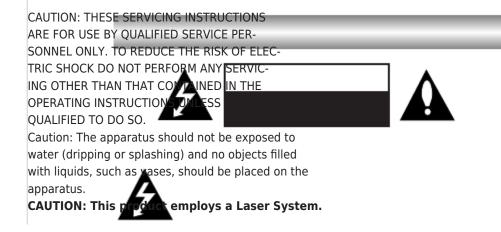
•

Bookmarks

•



Safety Precautions



To ensure proper use of this product, please read this owner's manual carefully and retain for future reference. Should the unit require maintenance, contact an authorized service center. Use of controls, adjustments, or the performance of procedures other than those specified herein may result in hazardous radiation exposure. To prevent direct exposure to laser beam, do not try to open the enclosure. Visible laser radiation when open. DO NOT STARE INTO BEAM. WARNING: Do not install is equipment in a confined space such as okca unit.



FCC WARNING: This equipment may generate or use

radio frequency energy. Changes or modifications to this equipment my ause harmful interference unless the modifications are expressly approved in the instruction manual. The user could lose the authority to operate this equipment if an unauthorized change or modification is made.

REGULATORY INFORMATION: FCC Part 15

This product has been tested and found to comply with the limits for a Class Jugital device, pursuant to Part 15 of the FCC Rules, These limits are designed to provide reasonable protection against harmful interference when

the product is operated in a residentia product generates, uses, and can rad te tadio frequency us energy and, if not installed and used in a cordance with LAITE the instruction manual, may cause hamful hiterference to a

radio communications. However, the ers no guarance that interference will not occur in a particular installation. If this product does cause harmful interference to radio or television reception, which can be determined by turning the product off and on, the user is encouraged to try to correct the interference by one or more of the following measures:

Reorient or relocate the receiving antenna. Increase the separation between the product and

receiver.

Connect the product into an outlet on a circuit different from that to which the receiver is connected. Consult the dealer or an experienced radio/TV technician for help.

SERIAL NUMBER:/

You can find the serial number on the back of the unit. This number is unique to this unit and not available to others. You should record requested information here and retain this guide as a permanent record of your purchase.

Model No.

Serial No.

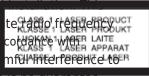


Table of Contents

Previous Page Next Page

Quick Links: Remote Control Basic Tv Connections Copying from DVD to Vcr

Related Products for Toshiba SD-V383SC

Toshiba SD-V395 Toshiba SD-V392 - DVD/VCR Combo Toshiba SD-V390 Toshiba SD-V393 Toshiba SD-V396 Toshiba SD-V393SU2 Toshiba SDV398 Toshiba SD-V395KC Toshiba SD-V392SU Toshiba SD-V394 - DVD/VCR Combo Toshiba SD-V330SC2 Toshiba SD-V330SC Toshiba SDV391C Toshiba SDV391U

Toshiba SD-V340SC