

Whirlpool AKZ 162 - USING THE ELECTRONIC PROGRAMMER Manual To Using


Guide to using the electronic programmer

2								
•								

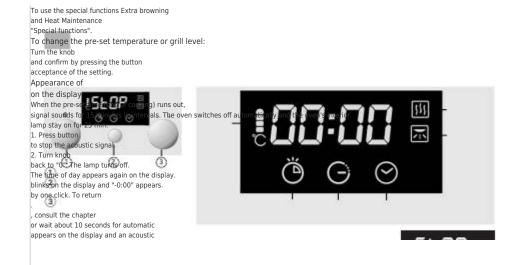


Download this manual	Quick Links	










Ĉ

(2)

(3)



PROGRAMMER

Control Panel Whirlpool Cabrio Service Manual

Maytag, kenmore 900 series (60 pages)

Summary of Contents for Whirlpool AKZ 162 - USING THE ELECTRONIC PROGRAMMER

<u>Page 1</u> GUIDE TO USING THE ELECTRONIC PROGRAMMER Electronic Display Operating the oven using the electronic programmer programmer Selecting the cooking time: Select the cooking time (available with any function) to turn the oven on for a specified period of time. At the end of the specified time the oven will switch off automatically. The maximum programmed cooking time is 3 hours and 59 minutes.

<u>Page 2</u> Setting end of cooking time Selecting the special Extra Browning function: 1. Set the cooking time or end of cooking time. See "Fast starting the oven" and "Selecting the By using this function it is possible to preset the end of cooking time. The maximum programmed cooking function".